

VERSION: 2.8

PRODUCT FEATURES:

- Wideband frequency 800 to 3000 MHz
- VSWR < 2:1
- High gain: 12 dBi average
- Feed power handling:
 - o 500 W CW (0.8 to 2 GHz)
 - o 200 W CW (2 to 3 GHz)
- Rugged construction

PRODUCT APPLICATIONS:

- Wideband jamming
- Covers the GSM-800, 900, 1800, 1900 and 3G frequency bands

High-Power LPDA Antenna

800 - 3000 MHz

Product Code: LPDA-A0052

SPECIFICATIONS:

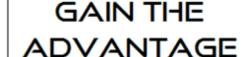
Electrical:	
Frequency range	800 – 3000 MHz
VSWR	< 2:1
Nominal input impedance	50 Ω
Feed power handling	500 W CW (0.8 – 2 GHz)
	200 W CW (2 – 3 GHz)
Gain (free space)	12 dBi typical
Polarisation	Vertical
Connectors	7-16 female
E-plane beamwidth:	
1 GHz	36°
2 GHz	28°
3 GHz	22°
H-plane beamwidth:	
1 GHz	64°
2 GHz	68°
3 GHz	72°
Front-to-back ratio	> 20 dB
Mechanical:	
Dimensions (I x w x h)	< 720 mm x 80 mm x 470 mm
Material	Brass, stainless steel, fibreglass
Total mass	4.5 kg including mounting bracket
Environmental: designed to	o meet the following specification
Wind survival	160 km/h (theoretical)
Temperature range	- 30 °C to + 70 °C
Water and dust resistance	IP65
Corrosion	Appropriate anti-corrosion
	measures are taken in the design
	of antenna for harsh
	environmental conditions

PRODUCT DESCRIPTION:

This directional log-periodic dipole array (LPDA) is primarily designed for high-power transmitting applications. It covers a frequency band of 800 to 3000 MHz with an average gain of 12 dBi. The antenna is supplied with hardware to mount onto a 60 mm mast.

The antenna consists of two high gain log-periodic antennas in a common radome. The antennas are connected in phase using a power divider. This allows high gain within a relatively small radome.

sales@alaris.co.za



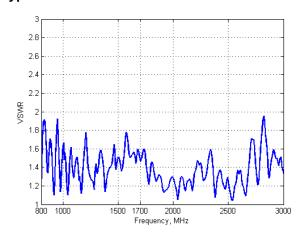
High-Power LPDA Antenna

800 - 3000 MHz

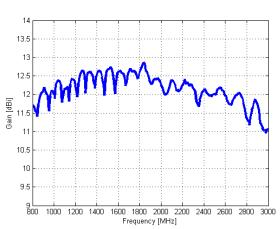
Product Code: LPDA-A0052 **VERSION: 2.8**

VSWR AND GAIN GRAPHS:

Typical VSWR:




GAIN:



PATTERNS:



Radiation patterns (E-plane):





Radiation patterns (H-plane):

